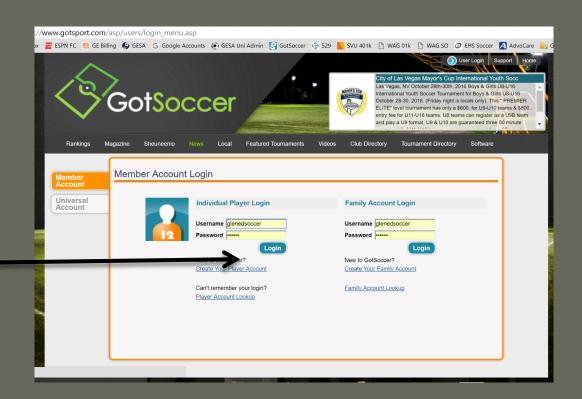
## Picture Upload Page 1

Login to you gotsoccer player account using your login and password

GOTSOCCER <u>LOGIN</u>




## Picture Upload Page 2:

Click "Upload your Photo"

Make sure you have a saved head shot of your child on your computer

Click "Choose File" This will allow you to browse where the picture was saved.

After the image is uploaded click "Upload Image"

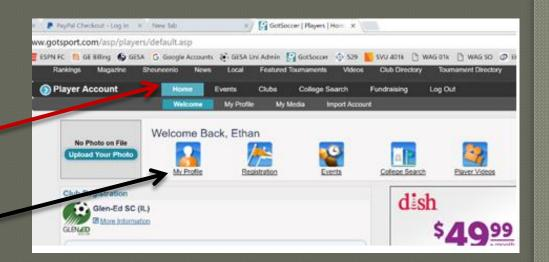




## Birth Certificate Upload Page 1

Click "Home" to return to the homepage

Click "My Profile"



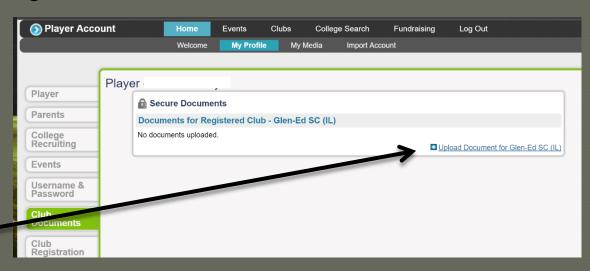
Click on "Club Documents"

Make sure you have a saved pdf of your child's Birth Certificate on your computer



## Birth Certificate Upload Page 2

Click on "Upload Document" and locate the Birth Certificate on your computer same as the head shot by Selecting on "Choose File"



Once you have chosen the file, lst-type in the file description box "Birth Certificate"

2<sup>nd</sup> -then click on "Upload File"

you should see the document in the box.

